



Vertebral column

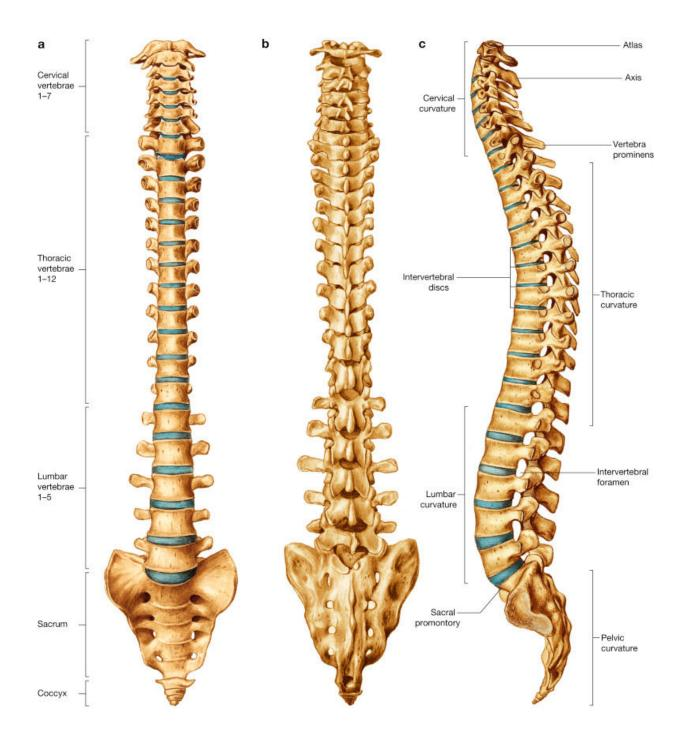
Anatomy Department Beni-Suef University

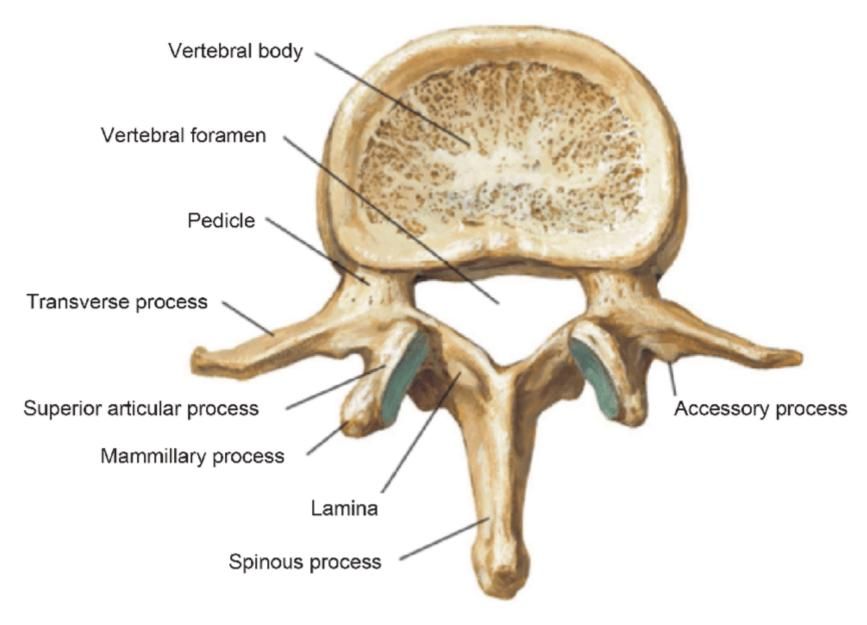
Intended learning objectives (ILOs)

By the end of this lecture the student will be able to:

- 1. Describe the length, functions and structure of the vertebral column.
- 2. Describe the intervertebral disc.
- 3. Identify parts of the typical vertebra.

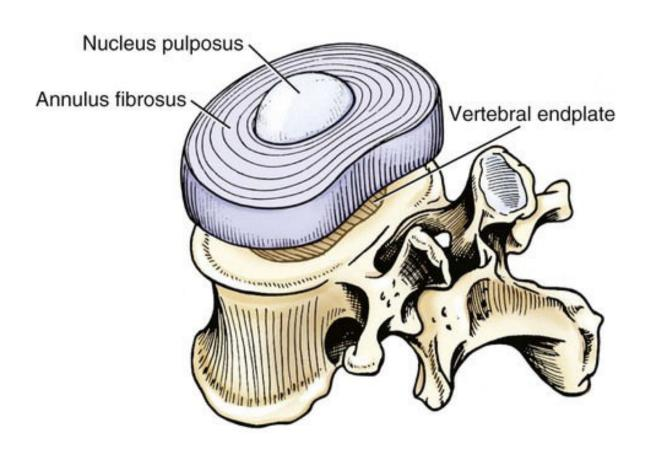
- Average length: 70 cm in males, 60 cm in females
- Functions
- Structure of vertebral column: 7
 cervical, 12 thoracic, 5 lumbar, 5
 sacral & 1 coccyx





L2 vertebra: superior view

Intervertebral disc



Quiz

- 1. Regarding the average length of adult male vertebral column, one is correct:
- a. 100 cms
- b. 50 cms
- c. 40 cms
- d. 70 cms

- 2. Regarding the average length of female vertebral column, one is correct:
- a. 70 cms
- b. 65 cms
- c. 50 cms
- d. 55 cms
- e. 60 cms

- 3. The adult vertebral column typically contains
- a. 26 vertebrae
- b. 28 vertebrae
- c. 30 vertebrae
- d. 32 vertebrae

- 4. The typical vertebra contains
- a. 4 processes
- b. 5 processes
- c. 6 processes
- d. 7 processes
- e. 8 processes

Thank you